Gas flows in galaxies: mergers and bars

Sara L. Ellison: University of Victoria

Dave Patton (Trent U.), Luc Simard (HIA), Preethi Nair (Bologna), Trevor Mendel (Uvic), Alan McConnachie (HIA), Jillian Scudder (Uvic).

sarae@uvic.ca


*

Two main mechanisms for gas inflow to galactic centre to trigger star formation.

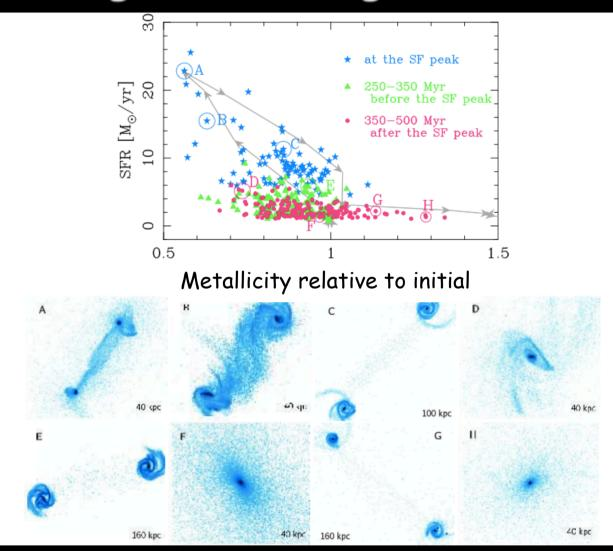


Galaxy-galaxy mergers (e.g. the mice)

Galaxy bars (e.g. NGC 1300)




Signatures of gas flows



Montuori et al (2010)

Metal-poor gas flows to galaxy centre and triggers star formation. Star formation is preceded by dilution of metallicity in galaxy centre before eventual enrichment.





DR7 full pairs sample: Projected separation <80 kpc $\Delta V < 10,000 \text{ km/s}$ Mass ratio 0.1 - 10

Yields: 22,777 galaxies in pairs (often use a subset with $\Delta V < 500$ km/s for mergers).

Construct control samples that are matched in mass and redshift, typically 10 control galaxies per pair.

Photometry of close pairs


-0.502	-0.435	-0.431	-0.417	-0.416
J163544.26+272512.7	J001828.3-003410.4	J084422.55+045509.8	J112548.79+470000.3	J132605.58+174953.4
				~
0.401	-0393	-0.390	-0.387	-0.388
J152056.58+454305.2	J084050.41+452813.2	J113715.07+444611.9	J132423.52+662424.8	J130515.01+045227.3
0.383	-0.382	-0.378	-0.371	-0.365
J132651.27+263528.4	J121554.48+283947.8	J120707.06+020351.7	J090823.32+195827.2	J135429.05+132757.2
-0.354	-0.354	-0.361	-0.342	-0.335
J102620.79+100918.8	J112967 8+545012 9	J171042.48+300053.3	J015808.07-090851.7	J130365.92+146425.9
-0.330	-0.329	-0.327	-0.317	-0.310
J120924.63+324402	J095343.85-000534.6	J083101.79+040314.9	J124545.2+010447.5	J170437.26+609512.4

Several improvements made to SDSS photometry, which has problems in crowded environments:

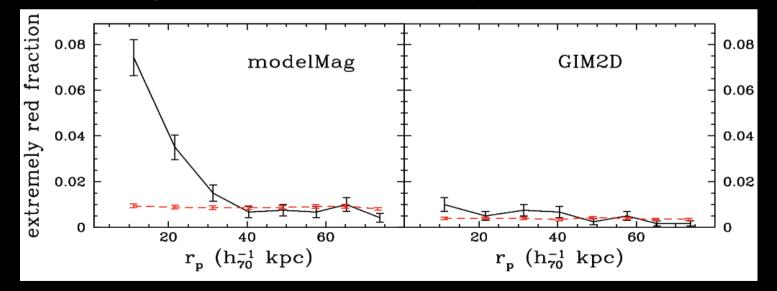
Sextractor deblending
Local sky determination
Simultaneous r+g fits

Public catalog available: Simard et al. (2011)

Poor background determination can lead to extended disks:

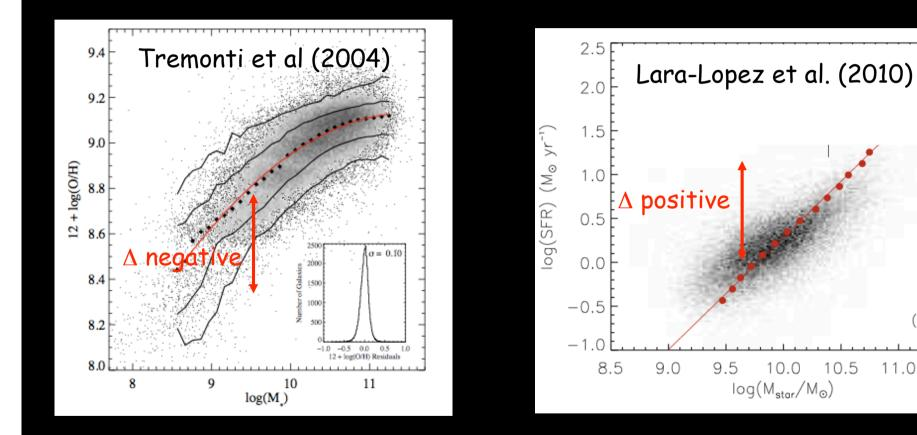


Poor object definition leads to spuriously red colours:



Full SDSS data release of 1.12 million galaxies: Simard et al. (2011)

Quantify SFR and metallicity enhancements by looking for offsets from the mass-SFR and mass-metallicity relations of control galaxies.

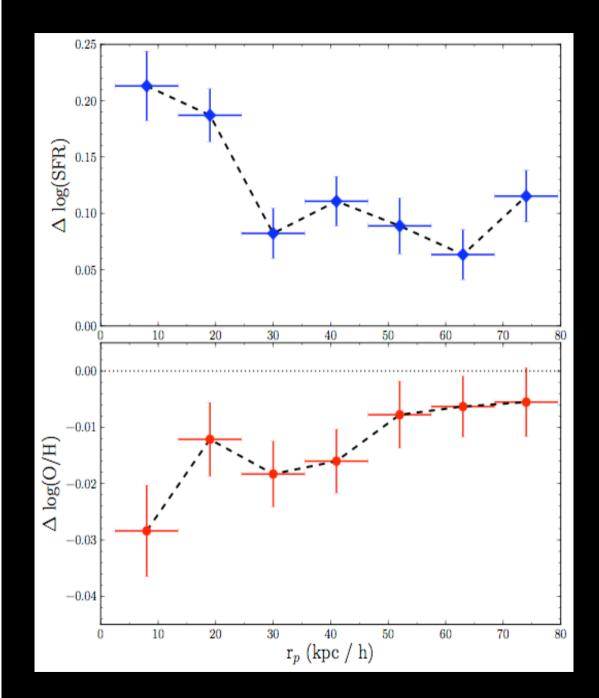


 $\Delta O/H = \log O/H - \log O/H_{\text{predict}}$

 Δ SFR = log SFR - log SFR_{predict}

(b)

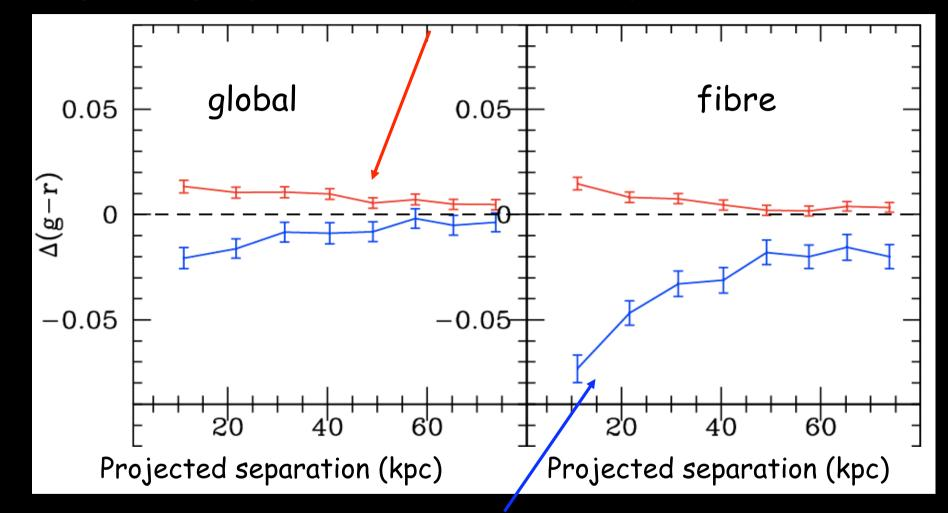
11.5



SFR increases and metallicity decreases in close pairs and remains offset from the field even out to 80 kpc (Scudder et al. in prep).


SFR enhancement depends on mass ratio (Ellison et al. 2008) and environment (Ellison et al. 2010).

Red pairs slightly redder than control, likely due to environment.



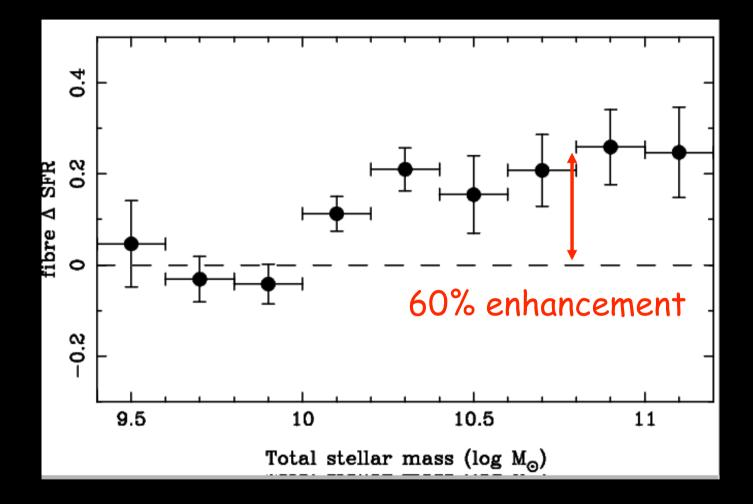
Blue galaxies get bluer than their controls at small separations, dominated by changes in their central regions: star formation is nuclear. Patton et al. (2011)

Barred galaxies



311 visually selected bars with z<0.1, g<16 from DR4 spectroscopic sample (Nair & Abraham 2010).

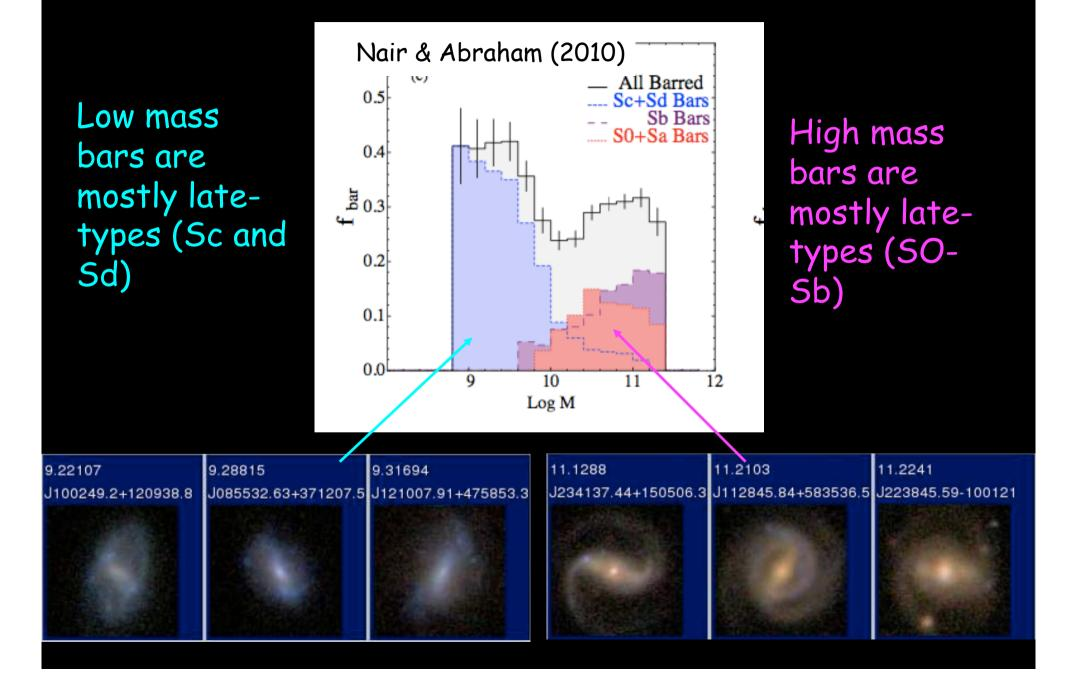
Star formation rates in bars



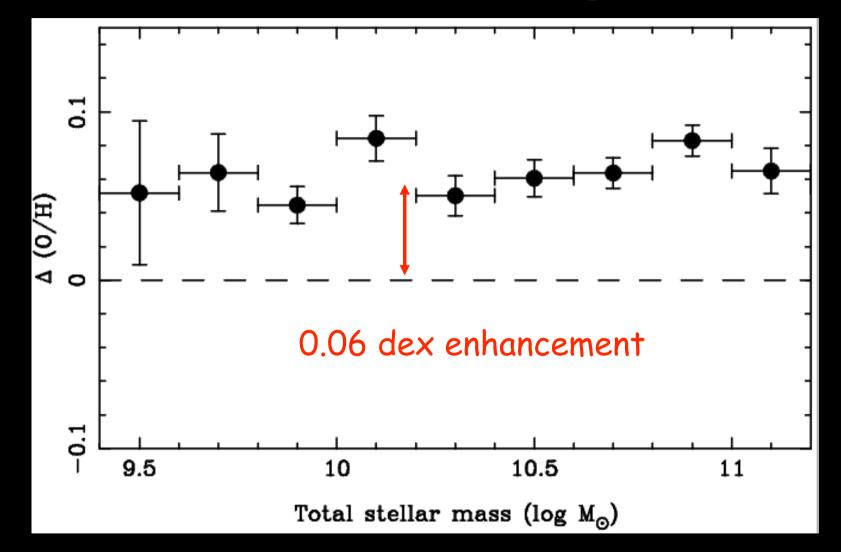
60% enhancement in fibre SFR in barred galaxies with Log $M > 10 M_{sun}$.

Ellison et al. (2011)

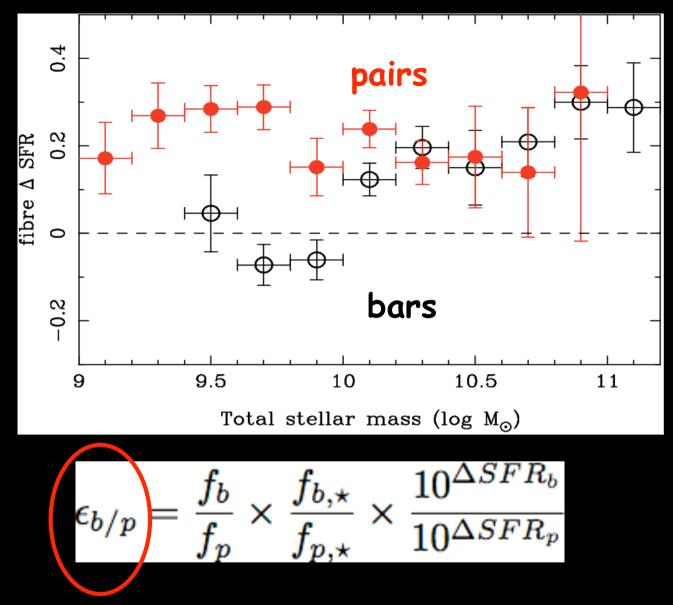
Mass of 10^{10} M_{sun} corresponds to morphological transition



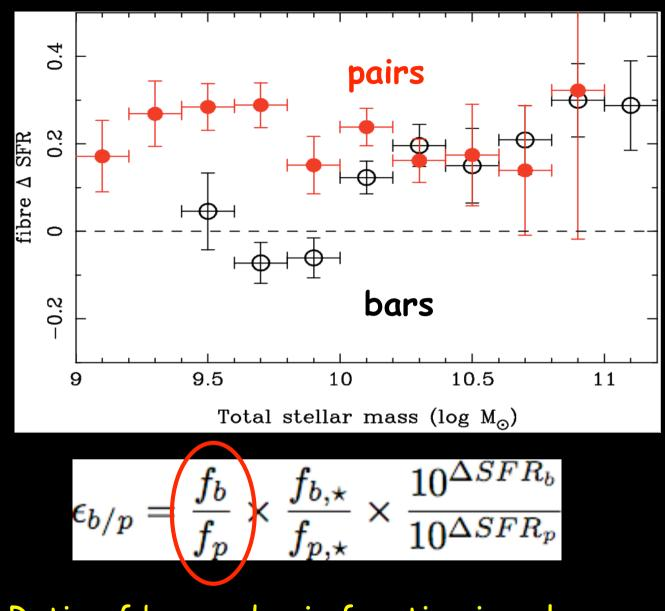
Metallicities in barred galaxies



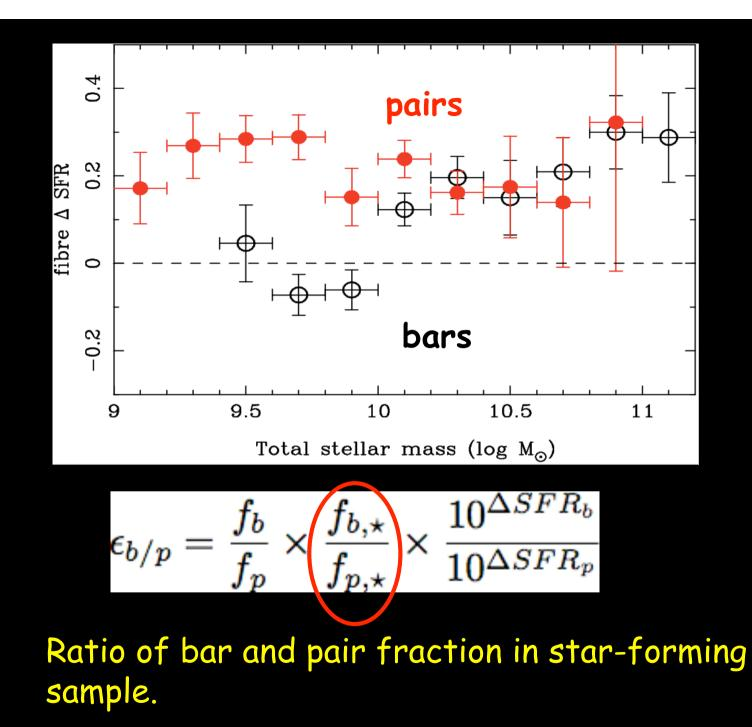
Barred galaxies more metal-rich at all masses. Bars sufficiently long lived to show enrichment, even after SF.

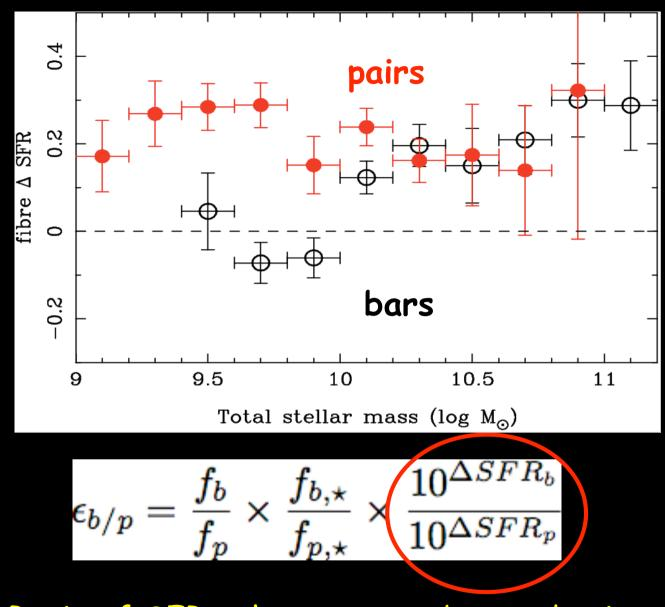


Ratio of enhanced star formation coming from bars and pairs.

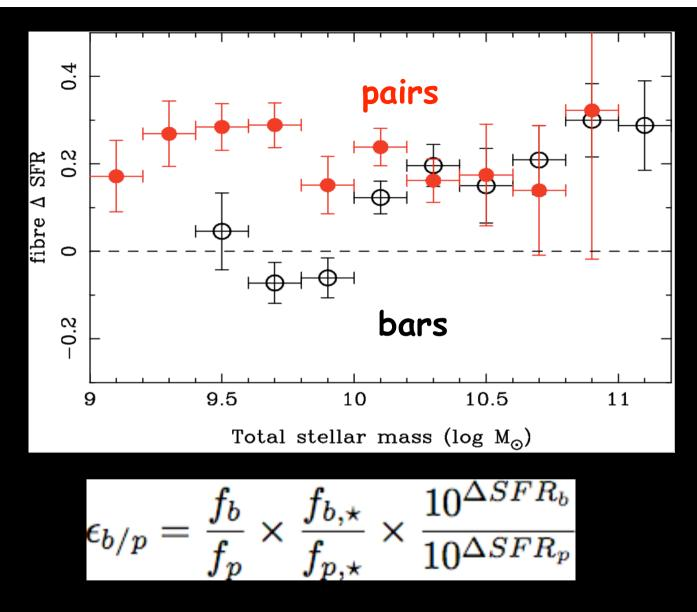


Ratio of bar and pair fraction in galaxy population.





Ratio of SFR enhancements bar and pair starforming sample (this ratio ~1).



 $\varepsilon_{b/p}$ >3, I.e. at least 3 times more central star formation comes from bars than pairs.

Ellison et al. (2011)

Summary

• Pairs of galaxies experience triggered star formation mostly in blue galaxies, star formation is central and persists out to at least 80 kpc: Ellison et al. (2008, 2010), Patton et al. (2010), Scudder et al (in prep)

• Galaxy pairs are metal-poor for their mass due to gas inflows: Ellison et al. (2008), Scudder et al. (in prep).

• Bars also show central SFR enhancements by about 60%, but only at log M > 10 where the population becomes dominated by early-type bars: Ellison et al. (2011).

• Bars have high central metallicities for their mass by ~0.06 dex: Ellison et al. (2011).

• The relatively high bar frequency means that bars contribute to at least times more central star formation than interactions.