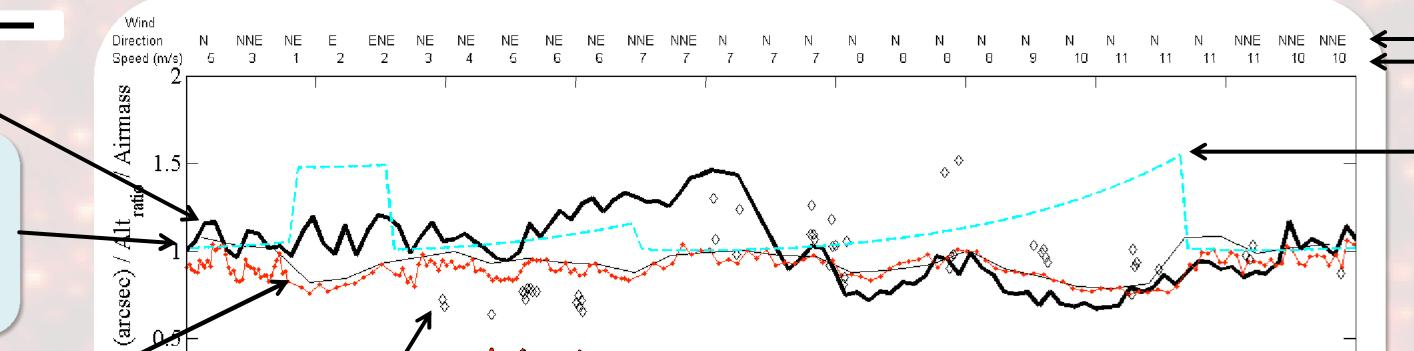


Johann Kolb, European Southern Observatory, jkolb@eso.org

- * November 2007: 7 nights of the Multi Conjugate Adaptive Optics Demonstrator (MAD, 7015-14) Science Demonstration at the VLT Melipal (UT3), Paranal, Chile.
- * Recording of turbulence data from several monitors, at the telescope focal plane and outside its enclosure.
- * Goal: Compare turbulence strength and profile measured by the seeing monitors and by the telescope, identify and explain the differences
- Crucial for the development of Ground Layer AO (GLAO) instruments in the frame of the AOF (7015-75) and of the future European ELT (7012-44)

<u>**REFERENCE</u>**: Seeing measured by the DIMM (Differential Image</u> Motion Monitor) at 6 m above the Paranal platform, in arc seconds

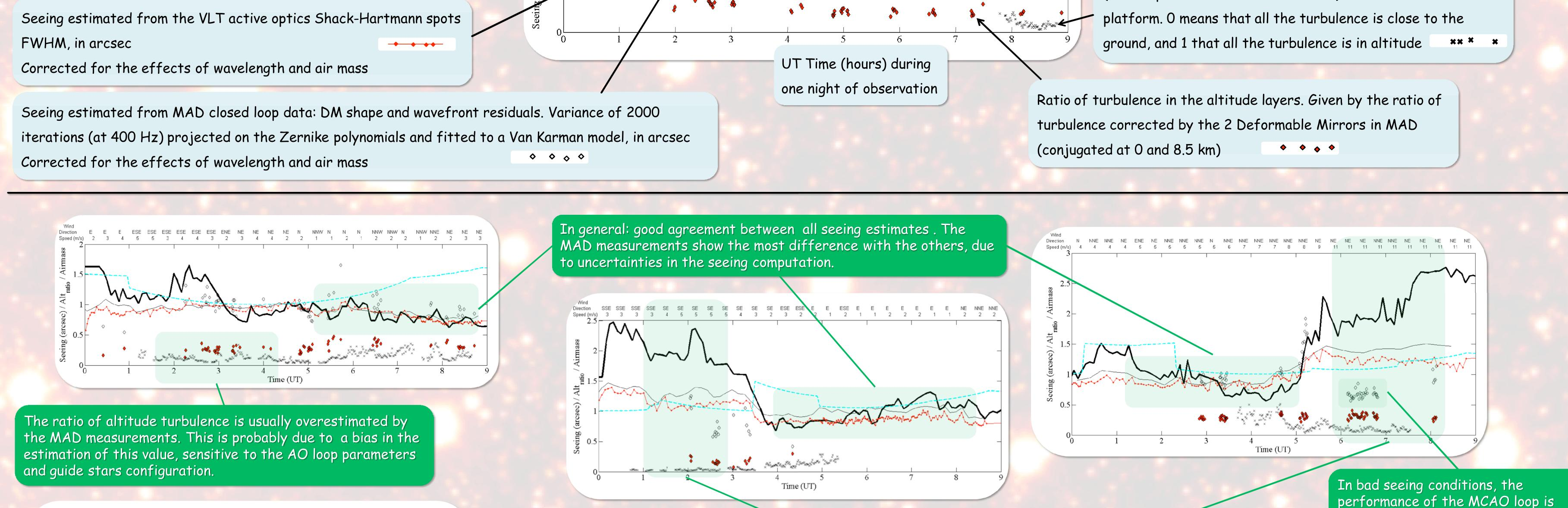
Seeing estimated from the VLT guide probe images FWHM (star PSF imaging at 5-50 Hz for telescope tracking), in arcsec Corrected for the effects of wavelength, air mass and the outer scale

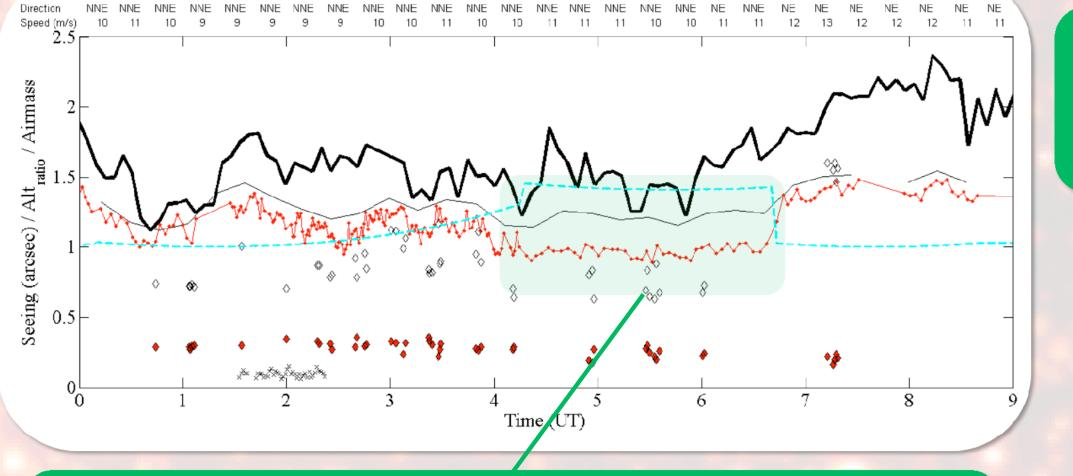


Wind direction and speed at 30 meters above the Paranal platform

Air mass (AM) in the telescope line of sight (1 at zenith)

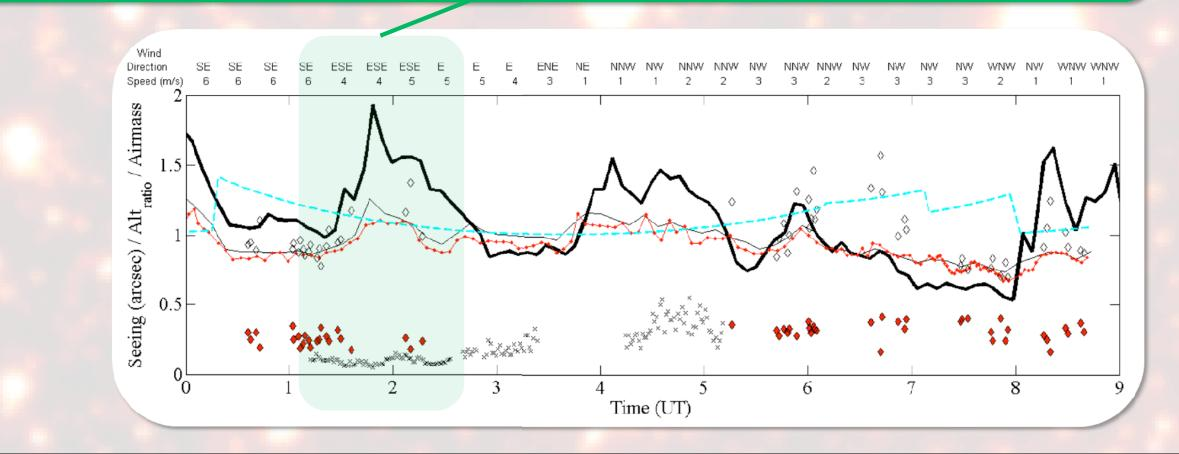
Ratio of turbulence in the altitude layers. Given by the MASS (Multi Aperture Scintillation Sensor) at 6 m above the Paranal



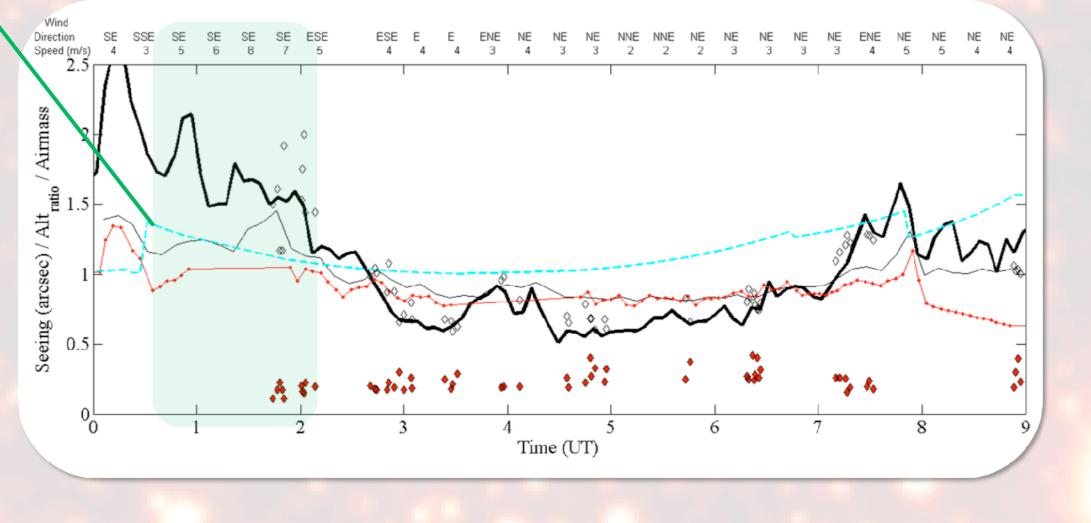


A combination of strong seeing and high air mass leads to an overestimation of the seeing estimated by the guide probe images, due to an elongation of the spot.

A strong contribution of the ground layer of turbulence creates an increase of seeing for the VLT, and a doubling of the DIMM seeing values! This is usually explained by a strong wind (> 10 m/s) and/or blowing from inland (SE) that creates a surface layer of turbulence , partially unseen by the telescope at 12 meters height.

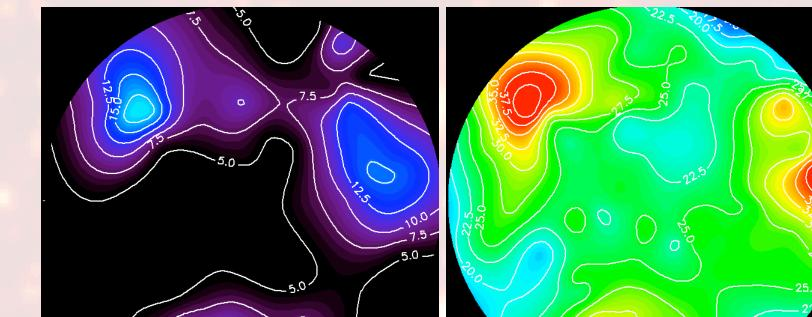


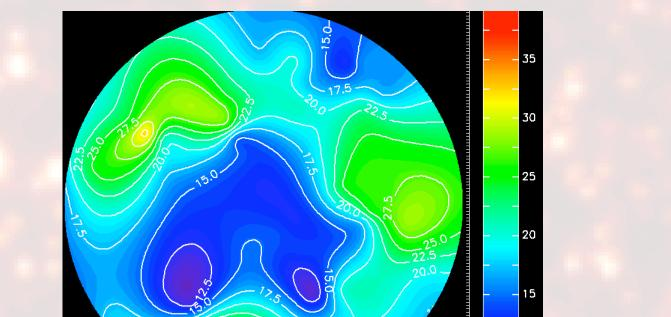
poor and thus the seeing computation gives underestimated values.



Influence of the turbulence conditions on the performance of MAD (see also 7015-14)

Strehl ratio in the 2 arcmin FoV (in % at 2166 nm) in MCAO closed loop on the sky under different turbulence conditions: Seeing = 1.2 " Seeing = 0.7 " Seeing = 0.7 ", turbulence shifted from 4.5 to 18km





Simulation of MCAO performance with MAD for a given seeing when the ratio of turbulence in altitude increases from 10% to 60% (every 10%)

